






CHALLENGE EVERYTHING.

CHALLENGE. IT'S IN OUR DNA, AND IT'S EXACTLY WHY HYUNDAI HAS BECOME A LEADER IN THE **AUTOMOTIVE INDUSTRY. WE BELIEVE THAT BEING A LEADER MEANS VENTURING AWAY FROM THE MAINSTREAM AND** CHALLENGING CONVENTION. THIS ATTITUDE IS THE DRIVING FORCE THAT HAS LED US TO MANUFACTURE OUR OWN STEEL, **DESIGN VEHICLES WITH FLUIDIC SCULPTURE, AND MOVE MORE FEATURES FROM THE OPTIONAL** LIST TO THE STANDARD LIST **ON ALL OUR VEHICLES. WE CHALLENGE OURSELVES.** WE CHALLENGE PHYSICS. WE CHALLENGE THE STATUS QUO. **AT HYUNDAI, WE CHALLENGE EVERYTHING, AND IT'S THIS** THINKING, A NEW KIND OF **THINKING** THAT LEADS TO **NEW POSSIBILITIES FOR YOU.**

Visit hyundaicanada.com




Fluidic Sculpture, the Hyundai design philosophy, reflects how our designers made the Sonata one of the most visually striking vehicles in its class. Couple this with luxurious comfort and convenience amenities, a spacious interior with class-leading passenger volume and advanced engine technologies and safety features – the Sonata continues to surpass expectations. Experience the 2014 Sonata and see how it measures up for you.



NATURAL ELEMENTS IN PERFECT HARMONY.


The breathtaking design of the Sonata is the result of a design philosophy called Fluidic Sculpture. It considers the interplay of natural and fluid elements and how they interact with rigid surfaces of the vehicle's body to create an unforgettable aerodynamic silhouette. New wraparound LED taillights further stylize the rear, while the available HID headlights distinctively announce the presence of the Sonata at night. The overall visual impression is that of a long, low, light sedan that blends sportiness with elegance in equal measures.





ARRIVE IN STYLE. DRIVE IN COMFORT.

The spacious interior of the Sonata delivers exceptional comfort – all with a decidedly upscale ambience. From standard Bluetooth[®] Hands-free Phone System and heated front seats, to premium available amenities such as rear heated seats, a ventilated driver's seat, leather seating surfaces, and an expansive panoramic sunroof, driving becomes less about your destination and more about the journey. Indulge in everything the 2014 Sonata has to offer, including the latest available technologies like the 8" touch-screen navigation system and blind spot detection system, all while you're surrounded by an interior cabin that makes your personal space and comfort a priority.



POWER THAT INSPIRES.

The 2014 Sonata offers two engine options with the ultimate refinement in performance and handling. The powerful 2.4L Gasoline Direct Injection (GDI) 4-cylinder engine, mated to a 6-speed automatic transmission balances performance and fuel economy with 190 horsepower (192 horsepower for SE model) and 7.3L/100km[^] combined fuel economy. Step up to the 2.0L Turbocharged GDI engine with an impressive 274 horsepower and 8.4L/100km[^] combined fuel economy – offering performance levels comparable to a V6 while still maintaining exceptional fuel efficiency.







CHALLENGE THE BLIND SPOT WITH ADVANCED SAFETY TECHNOLOGY.

Power is nothing without safety to match. All-new for 2014, the Sonata features an available Blind Spot Detection System to help reduce stress and improve safety when changing lanes. Both driver and passenger side mirrors are equipped with a warning indicator light to alert the driver when a vehicle enters defined blind spot areas.

The Sonata also hosts a long list of standard safety features all engineered to help add peace of mind, such as an organ-style accelerator pedal to keep objects from getting lodged beneath it, front active head restraints, six airbags¹, Electronic Stability Control with Traction Control System² and Anti-lock Brakes with Electronic Brake-force Distribution and Brake Assist.



FEATURES



REARVIEW CAMERA AND NAVIGATION.

Help take the guess work out of backing up with the available rearview camera displayed on the available 4.3" touchscreen audio, or 8" touchscreen navigation system (image shown).



MUSIC COMES ALIVE.

Plug in your iPod® or MP3 player and enjoy listening to your favorite playlists through an available premium Infinity® AM/ FM/SiriusXM™/CD/MP3 audio system. Eight speakers, a 400-Watt external amplifier and resonant subwoofer fill your car's cabin with crystal clear sound.



WRAP AROUND LED TAILLIGHTS.

Where the side meets the rear, safety meets style. The 2014 Sonata is equipped with new, stylish energy-saving LED taillights for increased visibility day and night.



ULTIMATE SEAT COMFORT.

The Sonata not only gets you there in style, but it also gets you there in comfort with standard heated driver and front passenger seats. But it doesn't stop there; upgrade driver seating with the available 8-way power adjustable seating with lumbar support or newly available ventilated seat. Keep rear seat passengers just as pleased with available rear heated seats.



COMFORTABLE RIDE WITH AGILE HANDLING.

The Sonata strikes a winning balance between responsive handling and luxurious ride with a four-wheel independent suspension system. Featuring a MacPherson strut suspension at front and multi-link at rear, it's an impressive combination of comfort and control.



DRIVER SELECTABLE STEERING (DSS).

We're all different. Since road conditions may require different steering characteristics and alternating drivers may prefer different steering settings, the 2014 Sonata now features standard driver selectable steering. DSS provides three driver-selectable operating modes (Comfort, Normal, and Sport) to tailor the vehicle's steering response at any time based on driver preference and road conditions.



ADVANCED ENGINE TECHNOLOGIES.

The Sonata has been engineered with our innovative GDI technology to precisely measure the amount of fuel to be delivered to each cylinder directly, resulting in improved efficiency and power versus traditional fuel injection systems. The available 2.0T model adds our Twin-scroll Turbocharger technology to obtain even more power, while still delivering exceptional fuel efficiency – proving powerful can still be responsible.



SEE AND BE SEEN.

Sonata's large, heated and power adjustable side-view mirrors offer a wide view of rear and side-rear traffic for added safety, while standard LED turn signal indicators alert other drivers of your intentions when turning or changing lanes.



HID HEADLIGHTS.

Integral to Sonata's striking front fascia are its jeweled projector lens headlights, designed to fit cohesively into the fluidic sculpture lines creating a sophisticated, luxurious look. New for 2014 are available HID headlights which offer stronger illumination than traditional halogen lights for increased brightness and visibility.

THERE'S NO SUBSTITUTE FOR PEACE OF MIND.

The quality of our vehicles is equally matched by the quality of our warranty. Rest assured, we stand proudly and confidently behind our vehicles to give you the ultimate peace of mind with a 5 year/100,000km comprehensive limited warranty, one of the best backed warranties in Canada. We also provide a 3 year/Unlimited km Roadside Assistance Program¹¹ featuring flat tire changing, lockout service and more. Just one toll-free call away, 24 hours a day. You're covered with Hyundai.



5-YEAR/100,000 км Comprehensive Limited Warranty[†]

5-YEAR/100,000 км Powertrain Warranty

5-YEAR/100,000 км Emission Warranty

3-YEAR/UNLIMITED KM Roadside Assistance Program^{††}

SONATA COLOURS

EXTERIOR



INTERIOR



GREY CLOTH* 2.4L model GL and GLS trims only



BLACK LEATHER 2.4L SE, Limited and 2.0T Limited with Ultimate Package only Limited with Navigation wheel



SE & 2.0T Limited with Ultimate Package Wheel

RIMS



GL and GLS wheel

Choice of interior colour depends upon model and/or exterior colour selection. Due to digital production process, the colours shown throughout this brochure may vary slightly from the actual hue. See your dealer for model applications and to view the Hyundai Colour Selector. Visit hyundaicanada.com or see your dealer for details.

SONATA ACCESSORIES

REAR SPOILER.

Add a touch of style and sportiness to your vehicle with an aerodynamic rear spoiler.

CARGO TRAY.

Add years to the interior of your Hyundai by protecting it from spills and messy loads with a durable, custom-fit cargo tray.

PLASTIC HOOD PROTECTOR.

Help prevent dents and scratches caused by road and vehicle debris with an attractive plastic hood protector.

CARGO NET.

A custom-fit cargo net ensures everything you're transporting remains organized and in place by preventing items from sliding around.

BLOCK HEATER.

Engineered for your Hyundai, a block heater will help ensure fast starts and reduce engine wear in extreme weather.













ALL WEATHER FLOOR LINERS.

Protect the interior of your Hyundai with the most advanced floor protection available. These floor liners feature raised edges to protect your carpet from dirt, rain, slush and snow. Remove carpet mats prior to installation.



ACCESSORY FRAME. An accessory frame makes it quick

and easy to attach hitch-mounted cargo equipment, such as bikes and ski racks. End cap included. Frame not intended for towing.



PREMIUM HYUNDAI LICENSE PLATE FRAME.

Made from durable solid T304 stainless steel, this premium Hyundai license plate frame comes in a mirror polished bright finish with detailed black Hyundai graphics encapsulated in a nameplate and clear coated for exterior protection with an enhanced look. Applicable for rear license plates only.



SIDE VISORS (IN-CHANNEL).

Side visor installs easily in the window channel with no unsightly exterior tape. Helps keep the elements out of the vehicles interior including snow and rain.



HITCH MOUNT BIKE CARRIER (2 BIKES).

Hold Fast Cradles cushion bikes and provide maximum bike security. Anti-sway cages prevent bike-to-bike and bike-to-vehicle contact. An improved hitch swing folds arms down when not in use and tilts carrier away from vehicle for trunk, hatch or tailgate access. Increased mast height for improved ground clearance. (Vehicle may not be exactly as shown).

SONATA SPECIFICATIONS

Sonata 2.4 GL Standard Equipment Includes:

2.4L, 190 hp, GDI 4-cylinder Engine with Dual Continuously Variable Valve Timing
16" Alloy Wheels 6-speed Automatic Transmission with SHIFTRONIC[®] Manual Shift Mode 4-wheel Disc Brakes Airbags1 (6): Dual Front, Front Seat-mounted Side-impact and Roof-mounted Side-curtain Air Conditioning with Manual Temperature Control Automatic Headlights = AM/FM/ SiriusXM™/CD/MP3 Audio Svstem with 6 Speakers Anti-lock Braking System (ABS) with Electronic Brake-force Distribution (EBD) and Brake Assist (BA) Bluetooth® Handsfree Phone System Driver's and Front Passenger's Illuminated Vanity Mirrors Driver Selectable Steering Electronic Stability Control (ESC), with Traction Control System (TCS)² Front Active Head Restraints Front Centre Console with Fixed Armrest Storage (dual tier) and Dual Cupholders Heated Front Seats IPod®/USB/Auxiliary Input Jacks
LED Taillights
Mirror-mounted LED Turn Signal Indicators Outside Temperature Display ■ Power Adjustable, Heated Exterior Mirrors Power Windows with Driver's Auto Up/Down and Pinch Protection Remote Keyless Entry with Alarm Steering Wheel-mounted Bluetooth[®], Audio and Cruise Controls

S = Standard

- **0** = Optional
- = Not Available

Sonata 2.4 GLS Includes GL Standard Equipment Plus:

4.3" Colour LCD Audio with Back-up Camera = 8-way Power Adjustable Driver's Seat with Lumbar Support = Front Fog Lights
Front Windshield Wiper De-icer
Heated Rear Seats = Leatherwrapped Steering Wheel and Gear Shift Knob = Power Tilt-and-slide Glass Sunroof

Sonata 2.4 SE Includes GLS Standard Equipment Plus:

192 hp = 18" Alloy Wheels = Chrome Tipped Dual Exhaust = Leather Seating Surfaces = Panoramic Sunroof = Simulated Leather Door Trim = Sport-tuned Suspension = Chrome Interior Door Handles = Dual-zone Automatic Temperature Control with Clean Air Ionizer

Sonata 2.4 Limited with Navigation Includes GLS Standard Equipment Plus:

8" Touch-screen Navigation System with Back-up Camera ■17" Alloy Wheels Blind Spot Detection System Chrome Exterior Door Handles Dual-zone Automatic Temperature Control with Clean Air Ionizer
Deluxe Door Scuff Plates Infinity[®] AM/FM/SiriusXM[™]/CD/ MP3 Audio System with 8 Speakers, Subwoofer and External Amplifier Electrochromic Auto-dimming Rearview Mirror with Compass and HomeLink[®] Leather Seating Surfaces LED Interior Lights Panoramic Sunroof Piano-Black Interior Accents Proximity Key with Push-button Start Rear Console Air Ventilation Simulated Leather Door Trim

Sonata 2.0T Limited with Ultimate Package

Includes 2.4 Limited with Navigation Standard Equipment Plus:

2.0L, 274 hp, Turbocharged, GDI, 4-cylinder Engine with Dual Continuously Variable Valve Timing 18" Alloy Wheels = Chrome Tipped Dual Exhaust = Electroluminescent Supervision Cluster with Colour LCD = HID Headlights = Sporttuned Suspension = Steering Wheel-mounted Paddle Shifters = Ventilated Driver's Seat

PERFORMAN	ICE		GL	GLS	SE	LIMITED w/ Navigation	2.0T LIMI
Engine	2.4L GDI 4-cylinder with Dual-CVVT 2.0L Turbocharged, GDI, 4-cylinder wit	h Dual-CVVT	S _	S _	S _	S _	-
	Displacement	(2,359cc)	S	S	S	S	-
	Bore & Stroke (mm)	(1,998cc) 88.0 x 97.0 86.0 x 86.0	S	S	S	S	S
	Compression Ratio	9.5	S	S	S	S	-
	Horsepower @ RPM (regular fuel)	190 @ 6,300 192 @ 6,300	S	S		S _	-
	Torque (lb-ft) @ RPM (regular fuel)	274 @ 6,000 179 @ 4,250 181 @ 4,250 269 @ 1,650 - 4,500	S 	- S -	- - S	- S -	
	Valve Train Variable Intake System (VIS)	269 @ 1,650 - 4,500 16-Valve	S S	S S	S S	S S	-
	Tuning Intake System (TIS) Fuel Delivery System	Gasoline Direct Injection (GDI)	S	S	S	S	
	Block/Head Composition Motor Mounts	Aluminum/Aluminum Hydraulic and Conventional Rubber	S S	S S	S S	S S	
	Exhaust	Single Dual Chrome Tipped	S	S	_ S	S	-
	Ignition System Type Alternator	Electronic / Distributorless 13.5V 150A	S S	S S	S S	S S	-
	Drive Configuration	13.5V 130A FWD	S	S	S	S	0,0,0
Transmission Type	6-speed Automatic with SHIFTRONIC Steering-wheel Mounted Paddle Shift		S _	S _	S _	S _	S
Brakes	Front: Power-assisted Ventilated Disc 11.8", (300mm) Rear: Power-assisted Solid Disc 11.2", (284mm) ABS with Electronic Brake-force Distribution (EBD)		S S S	S S S	S S S	S S S	
Miscellaneous Features	Chassis Materials	Unibody High Tensile Steel	S S	S S	S S	S S	0000
Steering	Motor Driven Power Steering (MDPS) Driver Selectable Steering Type: Rack-and-pinion		S S S	S S S	S S S	S S S	5
	Power Assisted – Engine RPM Sensing]	S	S	S	S	S
	Overall Ratio	15.3	S	S	S	S	5
	Turning Diameter (curb-to-curb, in m) Turns (lock to lock)	10.9 2.94	S S	S S	S S	S S	0,0,0
Suspension	Front: MacPherson Strut, Dual Flow D Shock Absorber with Stabilizer Bar	(24mm)	S	S	S	S	5
	Rear: Multi Link, Dual Flow Dampers (with Stabilizer Bar (15mm) Rear: Multi Link, Dual Flow Dampers (S	S	-	S	-
	with Stabilizer Bar (17mm)	A DI SHOCK ADSOLDEL	-	-	S	-	3
Tires	P205/65R16		S	S	-	-	-
	P215/55R17 P225/45R18		-	-	S	S _	-
Wheels	16 x 6.5J Aluminum Alloy		S	S	-	-	-
	17 x 6.5J Aluminum Alloy		-	-	S -	S	-

EXTERIOR		GL	SLD	SE	LIMITED w/ Navigation	2.0T LIMITED w/ Ultimate Pkg.
Glass	Solar Control Glass with Windshield Sunshade Band	S	S	S	S	S
Lighting	Automatic Headlights LED Rear Tailights HID Headlights Fog Lights	S S -	S S _ S	S S - S	S S _ S	S S S S
Miscellaneous Features	Front Windshield Wipers, 2-speed with Variable Intermittent Front Windshield Wiper De-icer Shark-fin Design Antenna with SiriusXM™ Reception	S - S	S S S	S S S	S S S	S S S
Moulding and Trim	Chrome Front Grille with Chrome Hood Garnish Chrome Window Belt Moulding Body Colour Door Handles Chrome Door Handles	S S -	S S S	S S S –	S S _ S	S S _ S
Outside Mirrors	Power Adjustable, Body Colour, Heated with Timer Manual Folding Mounted LED Turn Signal Indicators	S S S	S S S	S S S	S S S	S S S
Sunroof	Traditional Power Tilt-and-slide Sunroof with One-touch Open Panoramic		S _	– S	– S	– S
INTERIOR						
Air Conditioning	Manual Temperature Control Dual-zone Automatic Temperature Control with Clean Air Ionizer	S _	S _	_ S	_ S	_ S
Audio	AM/FM/SiriusXM™/CD/MP3 Audio System with 6 Speakers AM/FM/SiriusXM™/CD/MP3 Audio System with 6 Speakers	S	– S	– S	_	_
	plus 4.3" Colour Display Infinity® AM/FM/SiriusXM™/CD/MP3 Audio System with 9 Speakers iPod®/USB/Auxiliary Input Jacks	_ S	- S	S	S S	S S
Console	Centre Console-mounted Rear Vents Front Centre with Fixed Armrest Storage Box (dual tier) and Dual Cupholders	– S	– S	– S	S S	S S
Interior Accents	Simulated Leather Door Inserts Metalgrain Piano Black	_ S _	_ S _	S S	S _ S	S S
Front Seats	8-way Power Adjustable Driver's Seat with Lumbar Support Heated Seats (2 stage) Ventilated Driver's Seat	- S -	S S –	S S –	S S –	S S S
Miscellaneous Features	Power Door Locks Proximity Key with Push-button Start	S _	S _	S _	S S	S S
Mirrors	Illuminated Driver & Passenger Vanity Mirror Electrochromic Auto-dimming Rearview Mirror with Compass and HomeLink®	S _	S _	S _	S S	S S
Back-up Camera		-	S	S	S	S
Navigation System	8" High-resolution Touch-screen Display	-	-	_	S	S
Power Windows	Driver's Auto Up/Down with Pinch Protection	S	S	S	S	S
Rear Seats	Split Folding (60/40) with Head Restraints Centre Armrest with Dual Cupholder Heated Seats (bottom cushions, outboard seats)	S S –	S S S	S S S	S S S	S S S
Seat Trim	Cloth Leather Seating Surfaces	S _	S _	_ S	– S	_ S
Steering Wheel	Leather-wrapped (and gear shift knob) Tilt and Telescopic Mounted Audio and Cruise Controls Bluetooth® Hands-free Phone System Controls	– S S S	S S S S	S S S S	S S S S	S S S S

SAFETY		GL	SLD	SE	LIMITED w/Navigation	2.0T LIMITED w/Ultimate Pkg.
Airbags ¹	Advanced Driver and Front Passenger (2) Occupancy Classification System (OCS) Driver and Front Passenger Side-impact (2) Roof-mounted Side-curtain (2)	S S S S	S S S	S S S S	S S S S	S S S S
Blind Spot Detect	ion System	-	-	-	S	S
Brakes	Anti-lock Braking System (ABS) and Electronic Brake-force Distribution (EBD) Brake Assist (BA)	S S	S S	S S	S S	S S
Child Safety	LATCH Lower Anchors and Upper Tether Anchors Rear Child Safety Locks	S S	S S	S S	S S	S S
Miscellaneous Features	Remote Keyless Entry with Alarm & Panic Electronic Stability Control (ESC) with Traction Control System (TCS) ² Energy-absorbing steering column Bodyside Reinforcements	S S S	S S S S	S S S S	S S S	S S S S
Restraint Systems	Front: 3-Point Seatbelt with Adjustable Shoulder Height Active Front Head Restraints Rear: 3-Point Seatbelt (all positions) Low-profile Rear Head Restraints	S S S S	S S S	S S S S	S S S S	S S S S

DIMENSIONS

Exterior	Wheelbase	2,795	S	S	S	S	S
Dimensions (mm)	Overall Length	4.820	S	S	S	S	S
2	Overall Height	1,470	S	S	S	S	S
	Width (excluding mirrors)	1,835	S	S	S	S	S
	Minimum Ground Clearance	135	S	S	S	S	S
	Coefficient of Drag	0.28	S	S	S	S	S
Interior	Head Room	1,015/960	S	_	-	-	-
Dimensions	Head Room: Traditional Sunroof	967/955	-	S	-	-	-
Front/Rear (mm)	Head Room: Panoramic Sunroof	970/945	-	-	S	S	S
	Leg Room	1,155/880	S	S	S	S	S
	Shoulder Room	1,470/1,440	S	S	S	S	S
	Hip Room	1,403/1,395	S	S	S	S	S
Track (mm)	16" Wheels	1,597/1,597	S	S	-	_	-
Front/Rear	17" Wheels	1,591/1,591	-	-	-	S	-
	18" Wheels	1,587/1,587	-	-	S	-	S
Volume (L)	Passenger Compartment	2,939	S	S	S	S	S
	Cargo (Trunk)	464	S	S	S	S	S
	Total	3,403	S	S	S	S	S
Weight (kg)	Curb	1,472 — 1,555	S	S	S	S	-
		1,550 — 1,600	-	-	-	-	S
	GVWR	1980	S	S	S	S	-
		2040	-	-	-	-	S

FUEL ECONOMY[^] (LITRES/100KM)

2.4L GDI 6-speed Automatic Transmission – City/Highway/Combined	8.5 / 5.8 / 7.3
2.0T GDI 6-speed Automatic Transmission – City/Highway/Combined	10.0 / 6.3 / 8.4
Fuel Tank (L)	70





hyundaicanada.com/sonata

^{IM}The Hyundai name, logos, product names, feature names, images and slogans are trade marks owned by Hyundai Auto Canada Corp. Specifications, features, illustrations, accessories, materials and equipment and all other information shown in this brochure are based on the latest information available at the time of publication. Although descriptions are believed to be correct, facuracy cannot be guaranteed. Hyundai Auto Canada Corp. reserves the right to make any changes or modifications at any time, without notice or obligation, including, without limitation, in colour, specifications, features, accessories, materials, equipment and models. Some vehicles are shown with optional equipment. All Hyundai warranties have no deductible. ^AFuel economy figures are based on manufacturer's testing and are used for companison purposes only. Actual fuel efficiency may vary based on driving conditions and the addition of certain vehicle accessories. ¹Hyundai's Comprehensive Limited Warranty coverage covers most vehicle components against defects in workmanship under normal use and maintenance conditions. ¹⁺Hyundai's 24-Hour Roadside Assitance Program is a limited service and does not cover certain costs or expenses. Roadside Assitance is not a warranty. ¹The Supplemental Restraint (Airbag) System (SRS) is designed to work with the 3-point seatbelt system. The SRS deploys in certain frontal and/or side-impact conditions where significant injury is likely. The SRS is not a substitute for seatbelts, which must still be worn at all times. Children under the age of 13 should be securely restrained in the rear seat. NEVER place a child-seat in the front seat of a Hyundai value all driving situations. No system, no matter how advanced, can overcome physics or correct poor driving. Speed, road conditions and driver steering input will affect whether ESC can help prevent loss of control. See Owner's Manual for details. HomeLink® is a registered trademark of Johnson Controls, nor The SiriusXM^{1M} name is a trademark of Siriu

